



The Economic
Impact of Pardons:
Evaluating a Decade
of Data in
Pennsylvania

Presented by:



Economy League

GREATER PHILADEL PHIA







### Before We Begin

- Please "mute" your microphone
- Use the "Q&A" feature to type your questions for moderators and panelists in real time
- Be respectful



### Today's Agenda

- Welcoming Remarks from Keith Leaphart, The Lenfest Foundation
- Brief Presentation of Economy League Research – Pardons as an Economic Investment Strategy: Evaluating a Decade of Data in Pennsylvania
- Conversation with Esteemed Panel of Experts
- Audience Q & A
- Closing Remarks, The Economy League of Greater Philadelphia



John Fetterman Lieutenant Governor Commonwealth of PA



Earl Buford CEO, Partner for Work



**Dr. Nikia Owens**Managing Director,
Financial
Empowerment, United
Way GPSJ



Ryan Allen
Hancock
Of Counsel, Willig,
Williams & Davidson; CoFounder Philadelphia
Lawyers for Social Equity



### A Criminal Record Has Collateral Consequences

- Prohibited from living in public housing
- Losing access to public benefits
- Prohibited by law from working in several industries
- Denied state licenses for not having the requisite "good moral character"

The formal and informal barriers created by a criminal record expand an individual's punishment well beyond the criminal justice system



# Collateral Consequences Impact Thousands of Individuals Across the Commonwealth





84,794 PENNSYLVANIANS ARE INCARCERATED

296,219 ARE ON PROBATION OR PAROLE

Source: The Sentencing Project, 2016



#### Relief from those Collateral Consequences Includes Pardons

- Pardons provide relief from "the consequences, generally in the nature of legal disabilities, resulting from conviction for a crime."
- A pardon "allows a job applicant to deny he was ever convicted without worry of any sanction." -PA Board of Pardons (BOP)

Executive clemency - the power of a President in federal criminal cases, and the Governor in state convictions, to pardon a person convicted of a crime, commute the sentence (shorten it, often to time already served) or reduce it from death to another lesser sentence.



#### From Individual Relief to Community-Level Economic Growth

- 1. Historically, who has taken advantage of pardons in Pennsylvania?
- 2. How have pardons helped Pennsylvanians with criminal records **improve their circumstances**?
- 3. Given the high overlap between criminal records and poverty, what impacts have pardons had on communities?

The Economy League of Greater Philadelphia embarked on a quantitative analysis to examine the economic impact of pardons on low-income, high-arrest communities in Pennsylvania.



Key Components of our report: "Pardons as an Economic Investment Strategy"

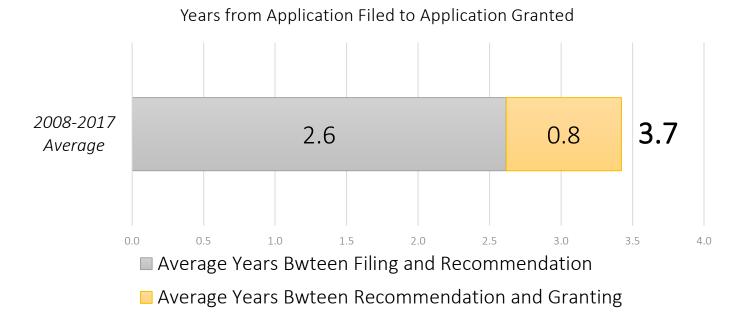
- Assessment of pardons that have been granted in Pennsylvania
- Assessment of pardons' economic impact, particularly in high-arrest, low-income communities
- Proposal of three policy and practice recommendations to expand the use and impact of pardons as a workforce and economic development tool



# Assessment of pardons that have been granted in Pennsylvania

# Finding #1: Between 2008-2017 the average pardons process took upwards of three years from filing to final decision

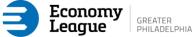
- > 3.17 years from the date of filing to any outcome.
- > 3.68 years from the date of filing to granted.



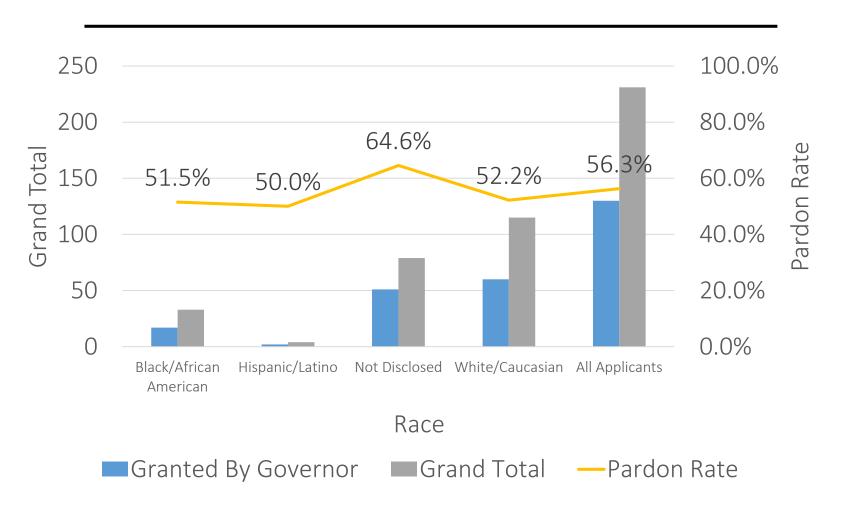


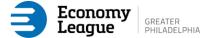
Finding #2: The average pardon grant rate during this ten-year period was 38.2%, and has been 54% from 2015-2017





## **Finding #3:** In 2017, pardon grant rates were consistent across racial groups





Assessment of pardons' economic impact, particularly in high-arrest, low-income communities

#### A Note on Data

To identify high-arrest counties:

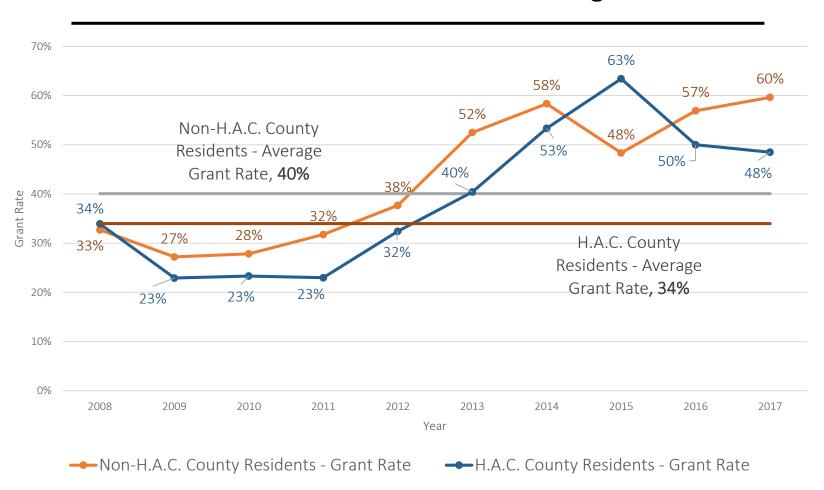
Pennsylvania Uniform Crime Reporting System To identify the lowincome zip codes within these counties: 2017 ACS 5-year estimates

#### High Arrest Counties (H.A.C.):

- 1. Allegheny
- 2. Bradford
- 3. Dauphin
- 4. Lycoming
- 5. Philadelphia

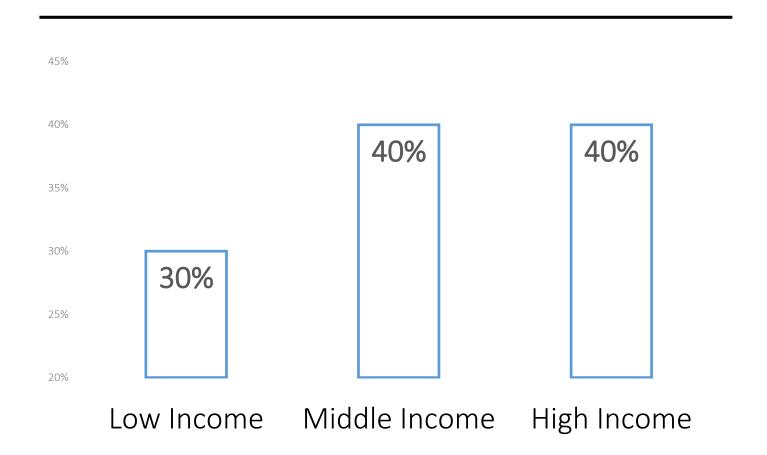


**Finding #1:** The rate of granted pardons in high-arrest counties falls below the statewide average





Finding #2: Pardon grant rates differ by community income level





# Finding #3: Pardons filed between 2008 and 2018 and ultimately granted allowed recipients to earn an estimated \$16 million in additional wages as of December 2019





"SERVING TIME REDUCES [...] ANNUAL EARNINGS BY **40%**."

SOURCE: PEW RESEARCH CENTERS

"THOSE WHO OBTAIN EXPUNGEMENT EXPERIENCE [...] ON AVERAGE, WITHIN TWO YEARS, WAGES GO UP BY **25%** VERSUS THE PRE-EXPUNGEMENT TRAJECTORY."

SOURCE: UNIVERSITY OF MICHIGAN, PRESCOTT AND STARR



# Policy and Practice Options to Expand the Impact of Pardons

## Policy Option #1: Increasing the number of pardon applicants

#### Key Finding:

If the number of applicants in Philadelphia County from 2008 to present doubled, earnings could have increased by \$92,828



# Policy Option #2:

Increasing the share of applications that are granted pardons

#### Key Finding:

If residents of lowincome, higharrest communities received pardons at the state-wide rate from 2008-2015, earnings could have increased by \$440,433.57



# Policy Option #3: Shortening the processing time

#### Key Finding:

If the processing time were reduced by 25%, those who received pardons over the past 10 years could have generated \$6.9 million in additional income.



# Moderated Panel with Esteemed Experts



**Earl Buford**CEO, Partner for
Work



John Fetterman
Lieutenant
Governor
Commonwealth
of PA



Ryan Allen Hancock
Of Counsel, Willig,
Williams &
Davidson; CoFounder
Philadelphia
Lawyers for Social

Equity



Dr. Nikia Owens

Managing Director,
Financial
Empowerment,
United Way of
Greater Philadelphia
and Southern New

